

Gujcot Trade Association

Weekly Report

Market Movement from 23RD July 2018 to 28TH July 2018

- Gujarat Cotton prices of 29 mm remained between 48,050 to 48,400 Rs./Candy.
- Out state arrival was negligible.
- All India Daily Arrivals remained 5,000 to 6,000 bales. With limited arrivals, most of the ginning factories are closed.
- Gujarat Daily Pressing was approximately 2,000 bales.
- NY December futures w/w Gain 1.26 cents.
- Indian Basis are positive so international merchants are squaring off their positions.
- As merchants are selling in physical market, supply side got enough liquidity into market.
- Indian exporters are buyers at 48,000 levels.

COTTON SOWING As On 26-07-2018

All Cotton Sowing Report							
	Date:-26-07-2018						
STATE	(Area in Lakh Hectare)						
SIAIE	2018-2019	2017-2018	Difference				
Punjab	2.840	3.850	-1.010				
Haryana	6.650	6.560	0.090				
Rajasthan	4.961	5.017	-0.056				
North India	14.451	15.427	-0.976				
Gujarat	21.843	25.846	-4.003				
Maharashtra	36.782	38.470	-1.688				
Madhya Pradesh	5.240	5.730	-0.490				
Central India	63.865	70.046	-6.181				
Telangana	16.390	16.800	-0.410				
Andra Pradesh	3.230	3.506	-0.276				
Karnataka	3.060	3.850	-0.790				
Tamil Nadu	0.037	0.034	0.003				
South Zone	22.717	24.190	-1.473				
Orissa	1.310	1.431	-0.121				
Others	0.172	0.286	-0.114				
All India	102.515	111.380	-8.865				

Source: Department of Agriculture Cooperation And Farmers Welfare

Global

US Weekly Export Sales

- Net UPLAND sales of 2,300 running bales for this season were down 82 percent from the previous week and 93 percent from the prior 4-week average.
- UPLAND Exports of 2,93,300 RB were up 29 percent from the previous week, but down 7 percent from the prior 4week average. The primary destinations were Turkey (70,400 RB), Vietnam (63,900 RB), Indonesia (26,200 RB), Mexico (23,200 RB), and China (21,000 RB).
- Net sales of Pima totaling 5,800 RB for this season were up noticeably from the previous week and from the prior 4-week average.
- Exports of 18,500 RB were up 50 percent from the previous week and 36 percent from the prior 4-week average. The primary destinations were China (11,700 RB), India (4,500 RB), Pakistan (900 RB), and Turkey (500 RB).
- For next season, net sales of 4,600 RB were reported for Indonesia (3,100 RB) and India (1,000 RB).

US Export Sales 19-J	uly-2018				
Current Marketing Year					
Upland Gross sales	3,400				
Cancellation	1,100				
Net Upland Sales	2,300				
PIMA Gross Sales	5,800				
Cancellation	0				
Net PIMA Sales	5,800				
Total Gross Sales	9,200				
Total Cancellation	1,100				
Total Net Sales	8,100				
Shipments					
Upland	2,93,300				
PIMA	18,500				
Total Shipments	3,11,800				
New Marketing Yo	ear				
Net Upland Sales	1,99,100				
Net PIMA Sales	4,600				
Total Net Sales	2,03,700				

In the past week US market FOCUSED ON SPECULATORS, TARIFFS AND CROP CONDITIONS

- 1. As per CFTC data speculator increase there long position.
- 2. USDA offer relief to their farmer again tariffs.
- 3. As per crop progress report crop is deteriorate.
- 4. Demand of US cotton is good as per weekly export sale.

Cumulative Update of reserve auction of china

 From March 12 to July 27, the accumulated turnover of reserve cotton was 17,42,100 tons, and the turnover rate was 59.85%. The highest traded price 17,700 Yuan/ton, the lowest price 12,700 Yuan/ton.

	Staple Length 29 28.5	3.8 3.7	Low 48,050 46,750	High 48,400	Average Of 6 Days 48,233
Shankar 6				·	48,233
Shankar 6 Shankar 6	28.5	3.7	46.750		
Shankar 6		1	-,	47,100	46,892
	28	3.6	45,750	46,050	45,900
Shankar 6	27 3.		42,700	42,900	42,800
Shankar 6	26	3	39,100	39,250	39,208
V-797	13% Trash			32,900	32,725
V-797 13% Trash			32,550	32,900	32,725

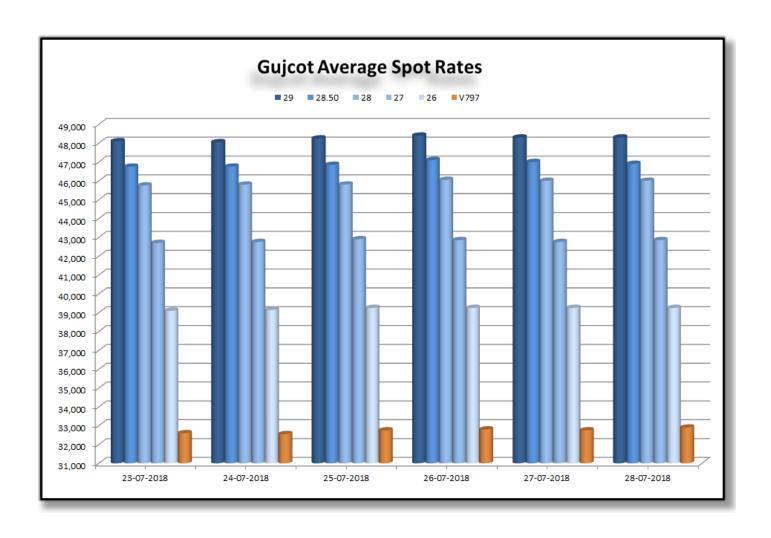
68.66

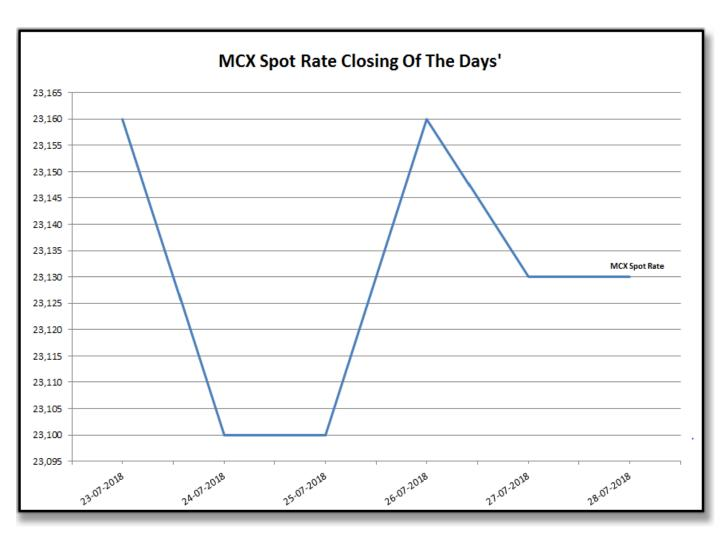
USD Exchange Rate

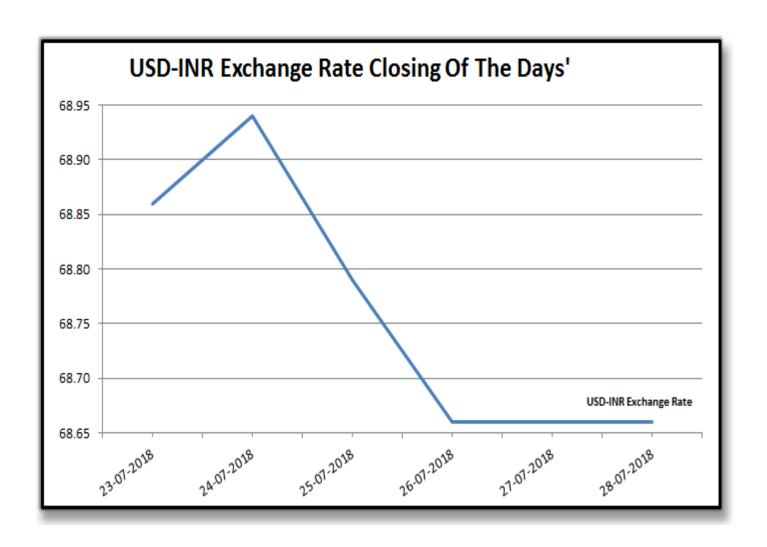
68.94

68.76

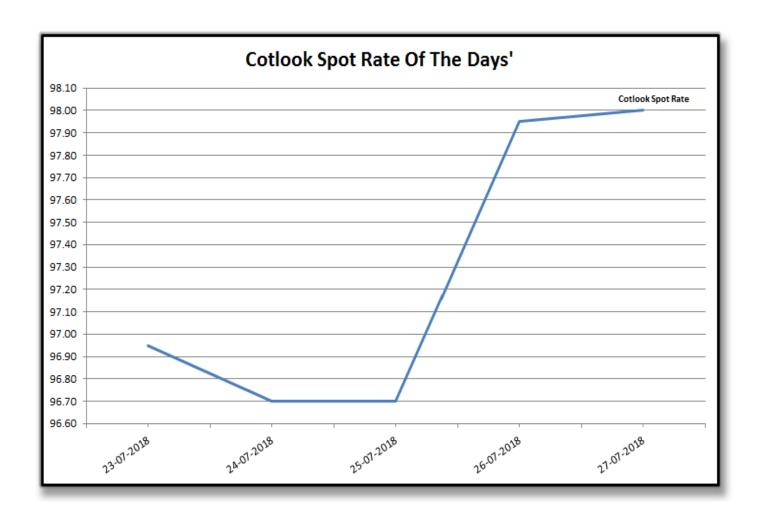
Rate Of Last Week								
Date	29 3.8	28.5 3.7	28 3.6	27 3.2	26 3.0	V-797	MCX Spot Rate	USD-INR Exchange
23-07-2018	48,100	46,750	45,750	42,700	39,100	32,600	23,160	68.86
24-07-2018	48,050	46,750	45,800	42,750	39,150	32,550	23,100	68.94
25-07-2018	48,250	46,850	45,800	42,900	39,250	32,750	23,100	68.79
26-07-2018	48,400	47,100	46,050	42,850	39,250	32,800	23,160	68.66
27-07-2018	48,300	47,000	46,000	42,750	39,250	32,750	23,130	68.66
28-07-2018	48,300	46,900	46,000	42,850	39,250	32,900	23,130	68.66

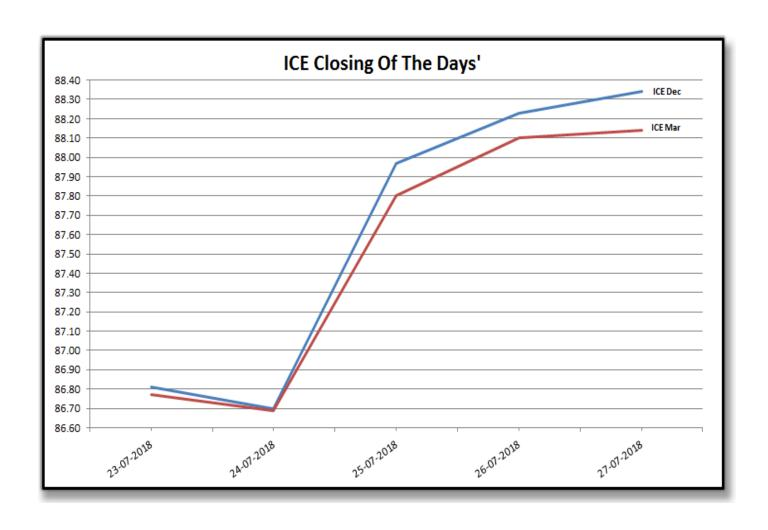




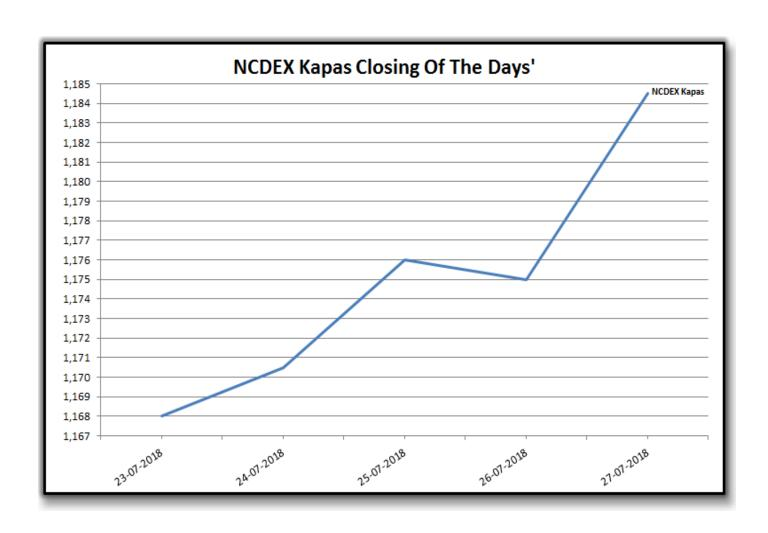


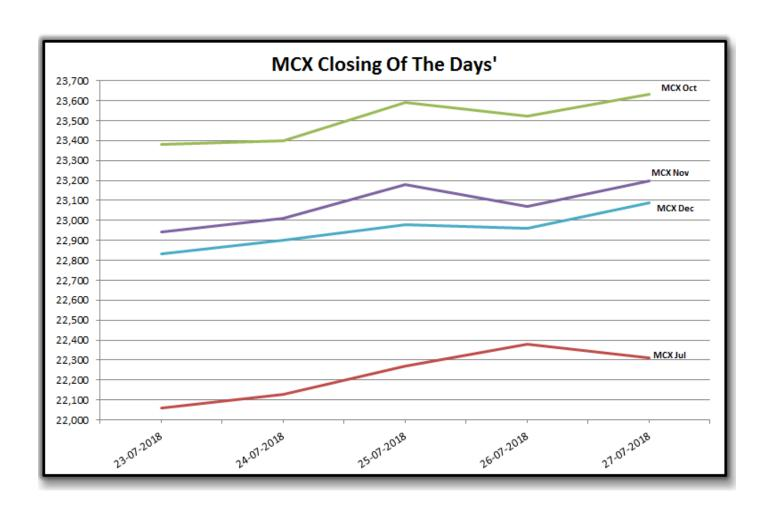
Foreign Indices					
D . L.	Cotlook	10	CE		
Date	Spot Rate	Dec-18	Mar-19		
23-07-2018	96.95	86.81	86.77		
24-07-2018	96.70	86.70	86.69		
25-07-2018	96.70	87.97	87.80		
26-07-2018	97.95	88.23	88.10		
27-07-2018	98.00	88.34	88.14		





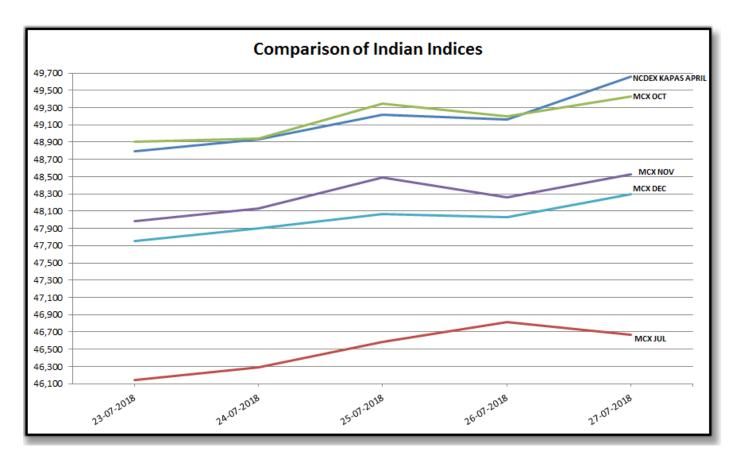
Indian Indices							
	NCDEX Kapas	s MCX					
Date	30-Apr-19	Jul-18	Oct-18	Nov-18	Dec-18		
23-07-2018	1168	22,060	23,380	22,940	22,830		
24-07-2018	1170.5	22,130	23,400	23,010	22,900		
25-07-2018	1176	22,270	23,590	23,180	22,980		
26-07-2018	1175	22,380	23,520	23,070	22,960		
27-07-2018	1184.5	22,310	23,630	23,200	23,090		





Indian Indices in Candy Rate							
Data	NCDEX Kapas	DEX Kapas			МСХ		
Date	April	Jul	Oct	Nov	Dec		
23-07-2018	48,797	46,143	48,904	47,984	47,754		
24-07-2018	48,928	46,289	48,946	48,130	47,900		
25-07-2018	49,215	46,582	49,343	48,486	48,067		
26-07-2018	49,163	46,812	49,197	48,256	48,025		
27-07-2018	49,660	46,666	49,427	48,527	48,297		

Remark :- For NCDEX Kapas we have taken seed rate 425/20 Kg to convert in Candy.



IN THE WEEK AHEAD:

- Crop Progress will be released Monday at 3:00 p.m. Central Time
- The Export Sales report will be released Thursday at 7:30 a.m. Central Time.
- The CFTC Cotton On-Call report will be released Thursday at 2:30 p.m. Central Time.
- The CFTC's Commitments-of-Traders report will be released Friday at 2:30 p.m. Central Time.

One stop solution for all cotton related reports and information.

Visit http://www.gujcot.com. It's updated every day in real time.

You can view

- Gujarat Daily Spot Rate at 5:30 pm
- Gujarat Latest Pressing Report
- Daily Weather Report
- All India Cotton Sowing data
- US Export Sales Report
- US Crop Progress Report
- China Cotton Auction Report
- USDA WASDE Report
- ICE Cotton On Call Report
- And All other National & International reports and events

Report prepared by

Kalpesh Patel

Manager

Gujcot Trade Association